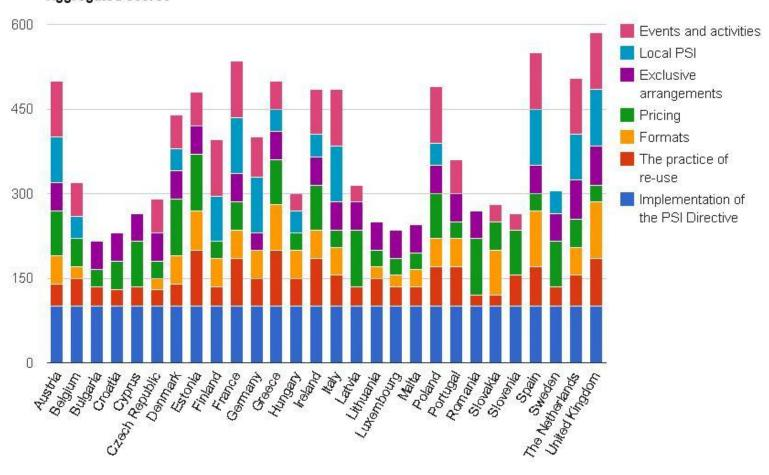


Aggregated Scores



web index – open data barometer

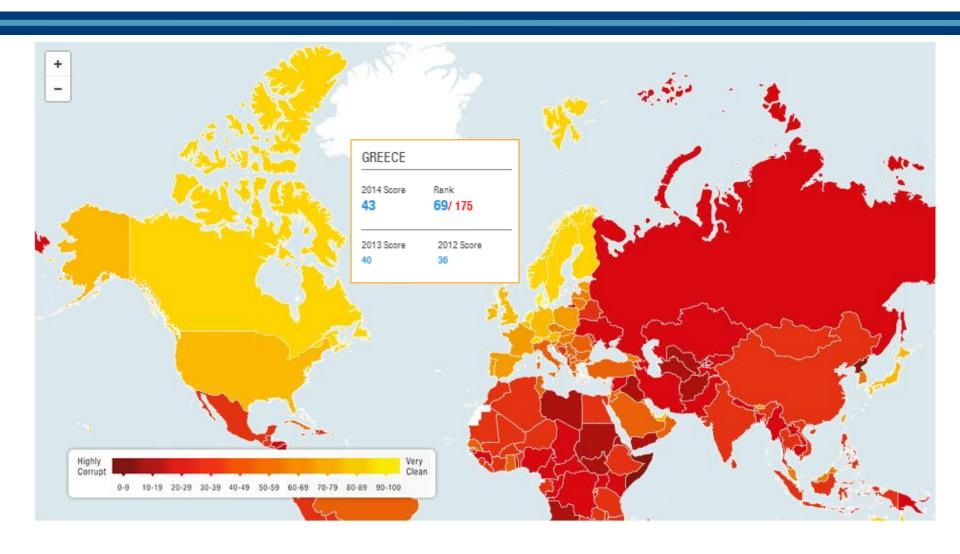




web index – open data barometer

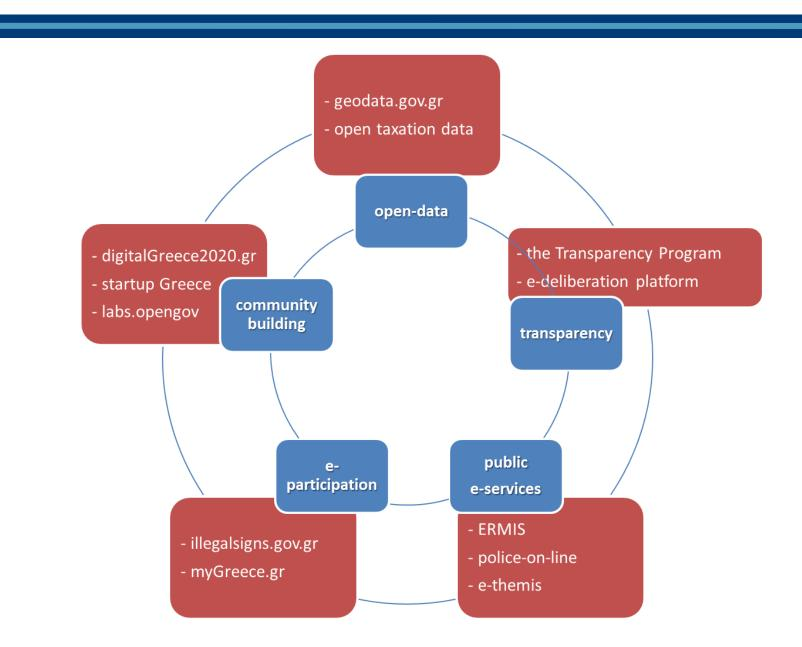
Data	Metadata						
Rank	ISOCode	Country	Region	Readiness	Implementation	Impact	Overall
1	GBR	United Kingdom	Europe	100	100	80	100
2	USA	United States	Americas	95	87	100	93.38
3	SWE	Sweden	Europe	95	83	72	85.75
4	NZL	New Zealand	Asia Pacific	82	65	90	74.34
5	NOR	Norway	Europe	92	71	46	71.86
5 1	DNK	Denmark	Europe	84	70	56	71.78
	AUS	Australia	Asia Pacific	88	65	51	67.68
	CAN	Canada	Americas	79	64	52	65.87
9	DEU	Germany	Europe	75	63	54	65.01
	FRA	France	Europe	79	64	39	63.92
	NLD	Netherlands	Europe	86	67	21	63.66
	KOR	Korea (Rep. of)	Asia Pacific	77	55	25	54.21
	ISL	Iceland	Europe	63	53	26	51.01
14	EST	Estonia	Europe	72	49	24	49.45
	FIN	Finland	Europe	91	41	41	49.44
	14 JPN Japan		Asia Pacific	77	47	28	49.17
17	ESP	Spain	Europe	67	49	21	48.19
18	AUT	Austria	Europe	69	39	49	46.03
			Middle East & C.				
	ISR	Israel	Asia	62	46	25	45.58
	ITA	Italy	Europe	50	43	46	45.3
	RUS	Russia	Europe	54	40	49	44.79
22	CHE	Switzerland	Europe	65	42	27	43.24
_	Nazakns	tan Asia	d	30	32	3	21.0
C	Greece Euro		ope	44	28	12	27.59
27	PRT	Portugal	Europe	60	38	19	38.63
	BRA	Brazil	Americas	66	32	28	36.83
	SGP	Singapore	Asia Pacific	70	35	9	36.29
	IRL	Ireland	Europe	62	33	24	35.76
	THA	Thailand	Asia Pacific	38	39	15	35.33
	ARG	Argentina	Americas	46	36	17	35
	BEL	Belgium	Europe	72	29	26	34.8
	IND	India	Asia Pacific	57	34	10	33.38
	URY	Uruguay	Americas	55	33	13	33.04
	CRI	Costa Rica	Americas	47	35	0	31.21
30		- Com i nou	Middle East & C.			•	01.21
37	KAZ	Kazakhstan	Asia	35	32	3	27.61
37	GRC	Greece	Europe	44	28	12	27.59
			Europe	42	31	0	

Corruption Perceptions Index 2014





the open government ecosystem



the transparency program

4.190 14.462.086 16.000



open data → real time → ex-ante

Month	Unique visitors	Number of visits	Pages	Hits	Bandwidth
Jan 2014	1,502	2,005	9,900	14,480	4.79 GB
Feb 2014	3,381	5,007	26,038	36,535	7.15 GB

publicspending.net

daily updated budget data stream



Publicspending.net

Οικονομικά δεδομένα - Έσοδα Έξοδα

Προϋπολογισμός Δήμου Αθηναίων

Πώς πάει το ταμείο;

ΕΣΟΔΑ

Σήμερα*

€3,026,142

Από την αρχή του έτους

€93,658,753

ΕΞΟΔΑ

Σήμερα*


€7,156,601

Από την αρχή του έτους

€56,073,630

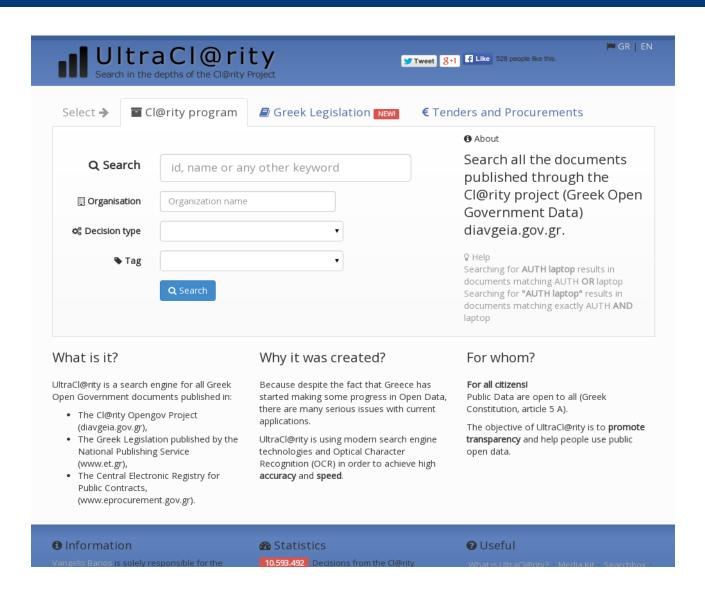
Πού πάει το ταμείο;

ΕΞΟΔΑ



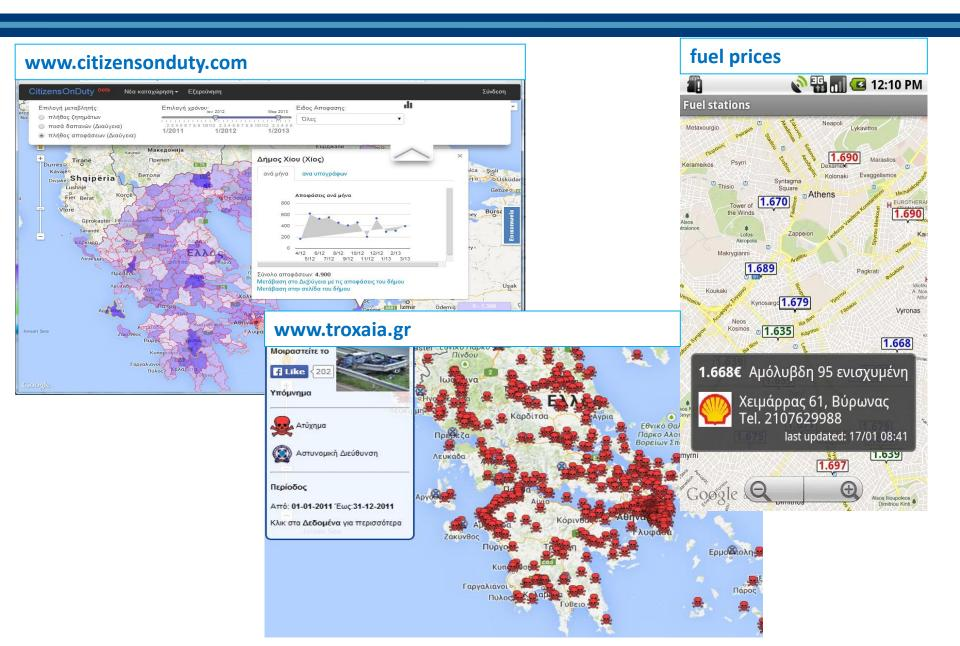
Τελευταία ενημέρωση: 2014-03-14 19:00

yperdiavgeia.gr



and E-Governance

//more stories.../





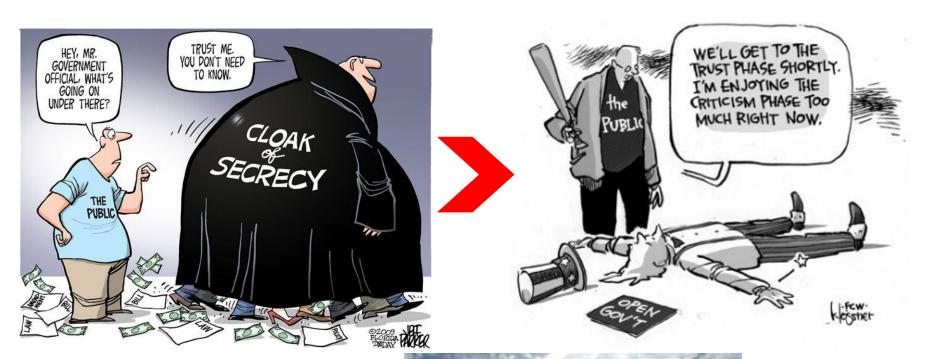
Greece in "crisis" an opportunity for development







...and for earning trust

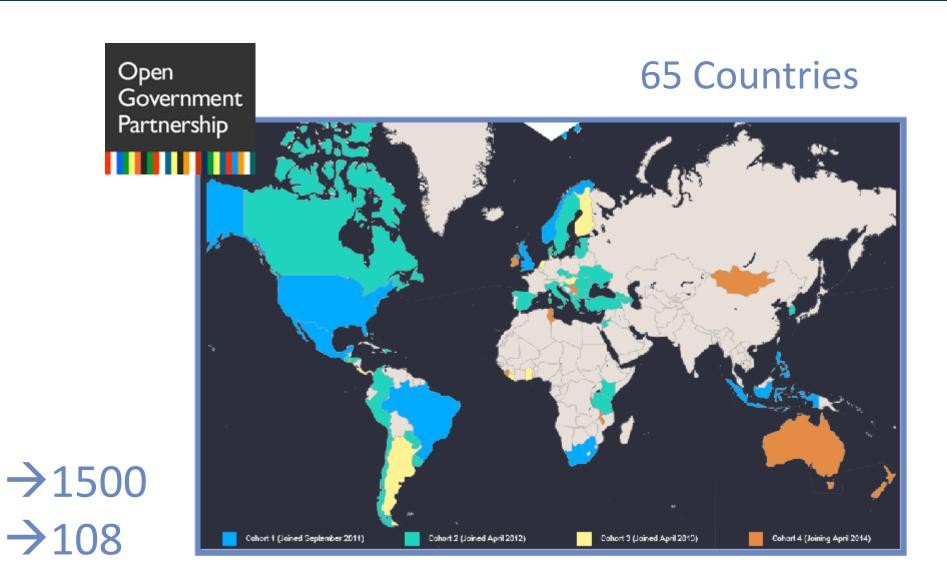


..so, we have to built/earn it



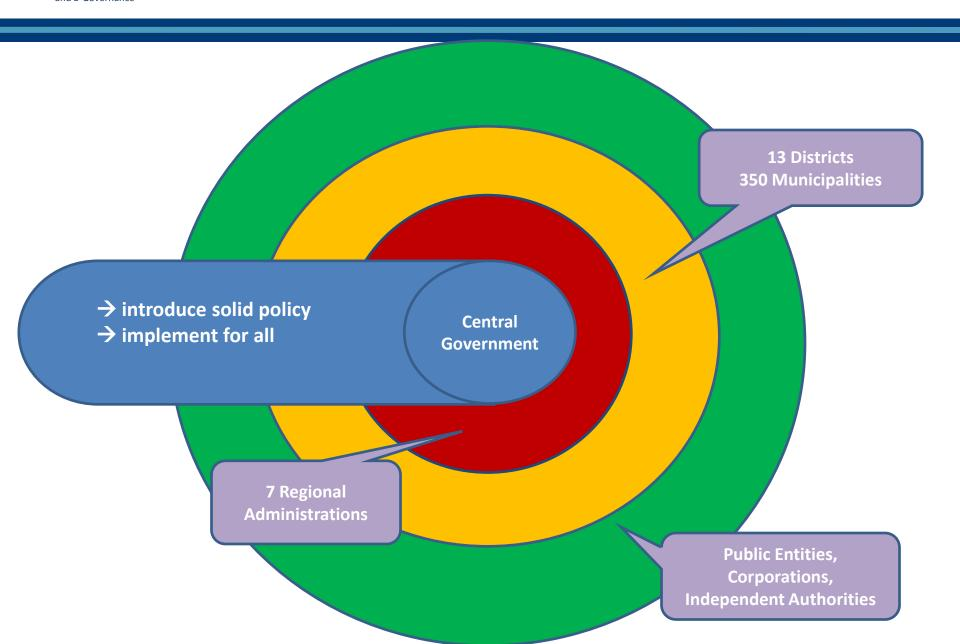


international commitment





the open data policy




http://www.w3.org/2013/share-psi/



The network for innovation in European public sector information

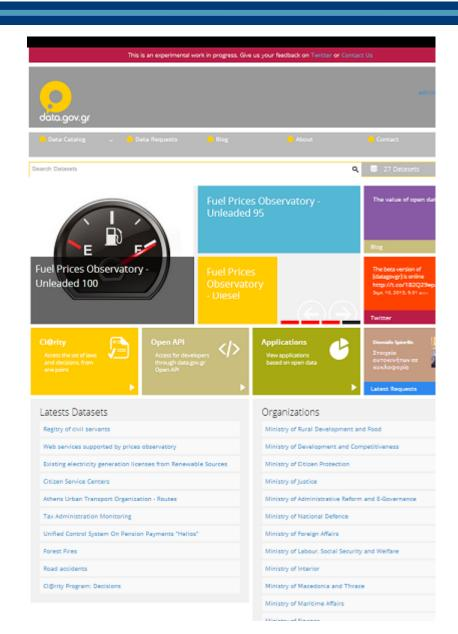
Venue	Date	Broad Topic	
Samos, hosted by University of the Aegean and collocated with the Samos Summit	30 June - 1 July 2014	Uses of open data within government for innovation and efficiency	
<u>Lisbon</u> , hosted by the Portuguese Government	3 - 4 December 2014	Encouraging data usage by commercial developers Workshop to include a half day session with the European Thematic Network on Legal Aspects of Public Sector Information, LAPSI	
Timisoara, Romania, hosted by the West University	16 - 17 March 2015	Identifying Data Sets for Publication Open Data Priorities and Engagement	
Krems, Austria, hosted by the Danube University and collocated with <u>CeDEM 2015</u>	May 2015	A self sustaining business model for open data	
Berlin, hosted by Fraunhofer Fokus	November 2015	Maximising interoperability: core vocabularies, location-aware data and more	

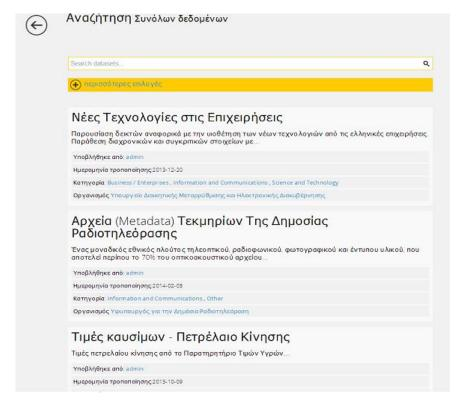
I. legislation



and E-Governance

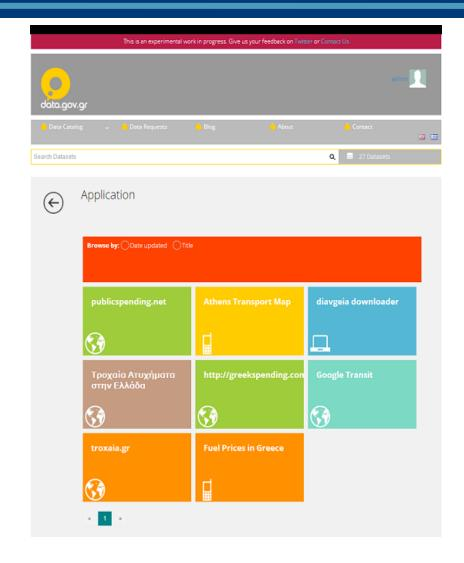
II. tools







Hellenic Republic Ministry of Administrative Reform and E-Governance








open data can make heroes











thank you

nancy@routzounis.gr

